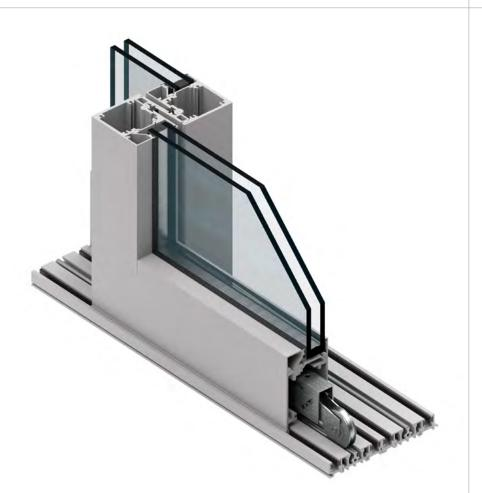
# PERFORMANCE SERIES 7600 MULTI-SLIDE DOOR





#### **Performance Table**

Frame Depth	2.87" Per Track
AAMA Product Designation (AAMA/WDMA/ CSA101/I.S.2/A440 Designation)	LC-PG50-144x120-SD
Test Configuration	144" x 120" XXO
Air Infiltration (Per ASTM E 283)	24 cfm/sf @1.57 psf
CSA A440 Air	A2
Water Resistance (Per ASTM E 547)	8.0 psf
Uniform Load Deflection (Per ASTM E 330)	50 psf
Uniform Load Structural (Per ASTM E 330)	75 psf
Forced Entry Resistance	ASTM F842 Type B Grade 10
U-Factor (Per NFRC 100)*	0.31
CR (Per NFRC 500)*	59
Actual values may vary depending on product specifications and configuration	

Actual values may vary depending on product specifications and configuration. \* Glass Makeup = 1" OA E366/Argon/Clear The Series 7600 Multi-Slide Door features large, unobstructed rolling glass panels that stack or slide into pockets to create extrawide openings for indooroutdoor living spaces and commercial applications. And even with extreme panel sizes, it is easy to operate, thanks to sealed stainless steel ball bearing rollers. The aluminum frame's clean lines, narrow profile, and high-guality anodized or painted finishes deliver a contemporary aesthetic that seamlessly blends into nearly any space.

### **Energy Efficiency**

A .31 U-factor for standard low-E, argon-filled dual-pane glass from Cardinal IG gives the door premium energy efficiency.

#### Hardware

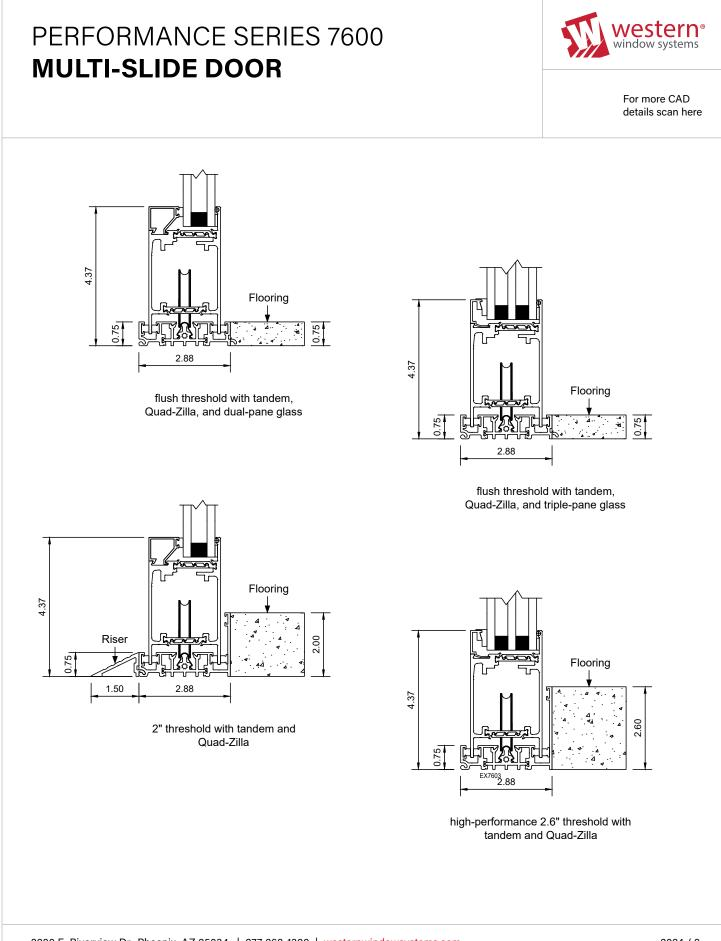
Our AAMA-certified, sealed stainless steel ball bearing rollers come in a standard 1.81" size, with optional Quad-Zilla rollers for larger, heavier panels.

## Lock

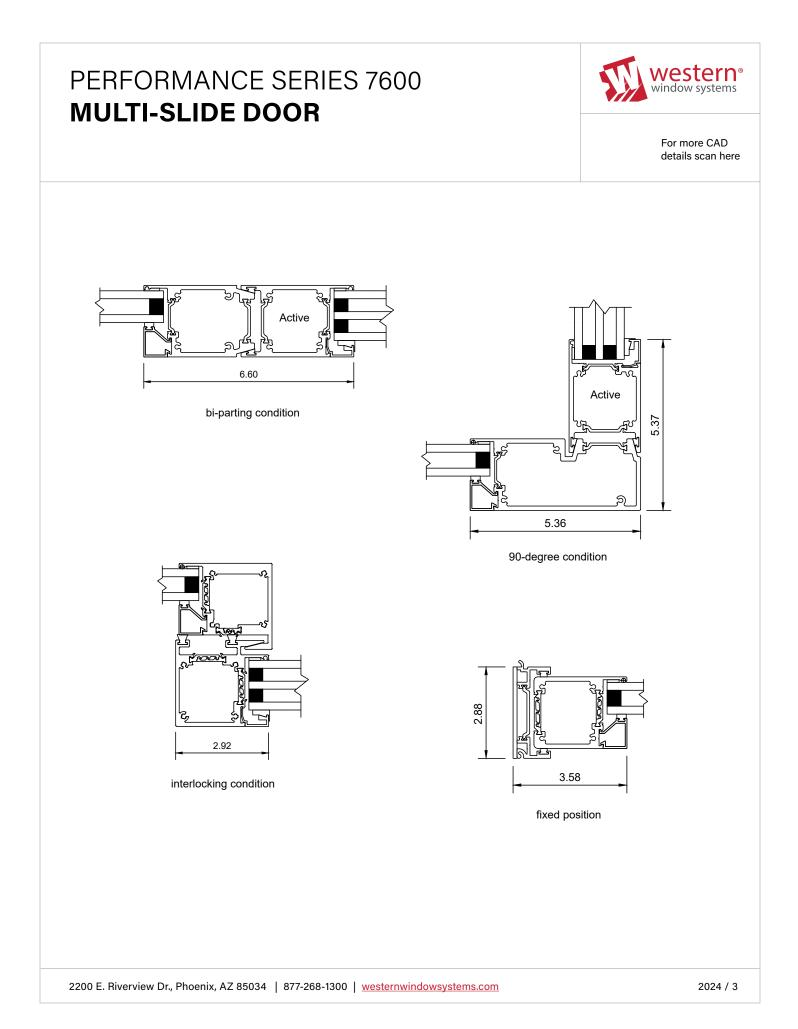
A concealed stainless steel multipoint lock ensures panel security.

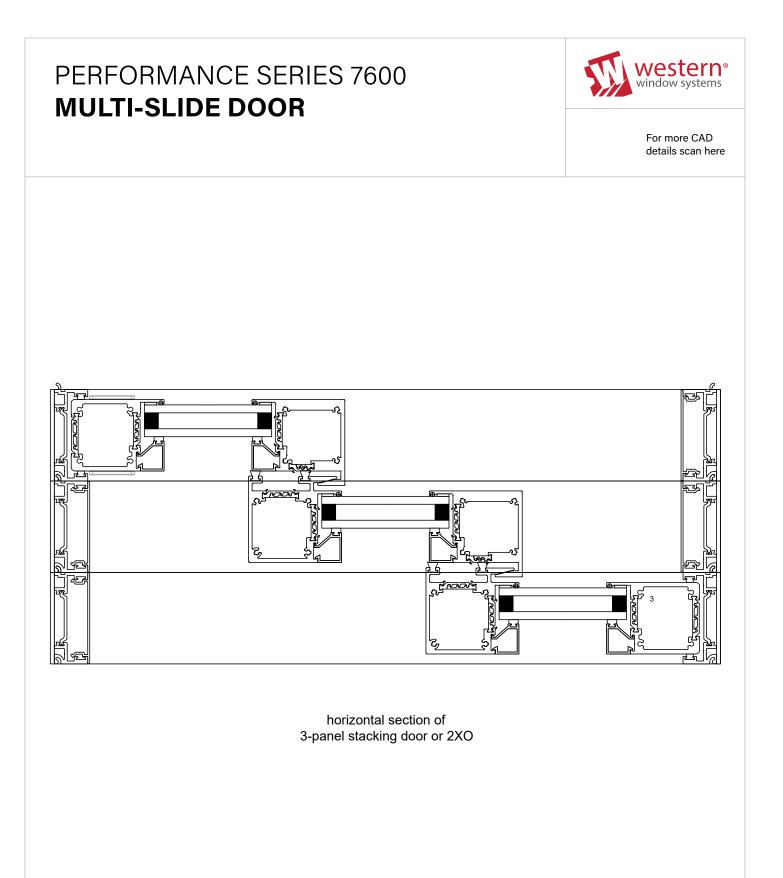
## Finishes

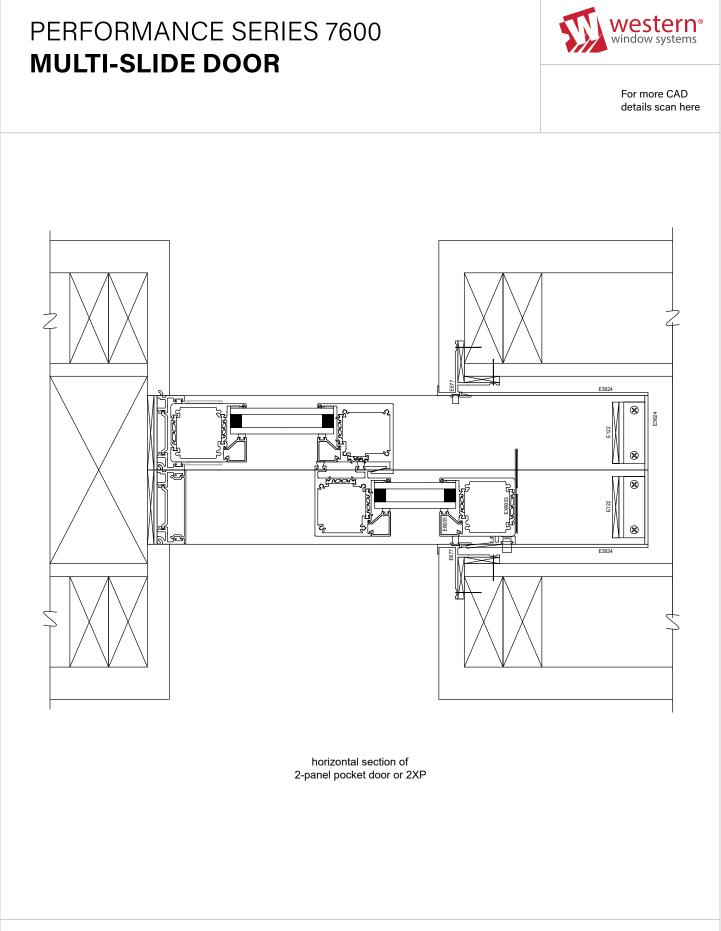
Bronze Anodized and Satin Anodized come standard with a Class 1 coating thickness for increased smoothness and durability. Our designer colors include a high-quality paint finish that conforms to a minimum rating of AAMA-2605, currently the highest rating for organic finishes.



2200 E. Riverview Dr., Phoenix, AZ 85034 | 877-268-1300 | westernwindowsystems.com







2200 E. Riverview Dr., Phoenix, AZ 85034 | 877-268-1300 | westernwindowsystems.com

